

www.metla.fi/silvafennica - ISSN 0037-5330 The Finnish Society of Forest Science - The Finnish Forest Research Institute

Effect of Drying Technology on Aspen Wood Properties

Henrik Heräjärvi

Heräjärvi, H. 2009. Effect of drying technology on aspen wood properties. Silva Fennica 43(3): 433–445.

This article reports the impacts of three different drying treatments on selected physical and mechanical properties of European (Populus tremula L.) and hybrid (P. tremula × tremuloides) aspen wood. The material originates from 5 European aspen stands and 7 hybrid aspen stands in southern and central Finland. After processing the logs at a saw mill, sawn timber samples were dried using 1) conventional warm air drying, 2) press drying, or 3) heat treatment into Thermo-S grade by the Finnish Thermowood[®] method. Finally, small clearwood specimens were manufactured from different within-stem positions for the measurements of physical and mechanical properties. Both press dried and heat treated specimens absorbed water at significantly slower pace than the conventionally dried specimens. In normal climate, the conventionally dried, press dried and heat treated specimens conditioned at equilibrium moisture contents of 12.2, 8.7, and 8.9 per cent, respectively. It appears that the butt logs between 2-6 metres contain the lightest and, thus, weakest wood in aspen stems. Radial compression strength was at its highest in heat treated specimens, whereas conventionally and press dried specimens did not differ from each other. Press dried specimens had the highest longitudinal compression strength, also heat treated specimens showed higher values than the conventionally dried ones. Radial Brinell hardness of press dried specimens was higher than that of conventionally dried or heat treated specimens. Both modulus of elasticity and modulus of rupture were at their highest in press dried specimens. Irrespective of the drying treatment, the tangential shear strength of European aspen specimens was approximately 5% higher than that of hybrid aspen. Heat treated specimens indicated significantly lower tangential shear strength values than the conventionally dried ones. In case of both aspen species, the longitudinal tensile strengths of heat treated specimens were significantly lower than those of conventionally and press dried specimens. Heat treated specimens had the highest variability among the results. The inherent flaws in aspen wood material, e.g., wetwood and density fluctuations, increase especially the property variability of heat treated wood.

Keywords heat treatment, modification, press drying, stability, strength
Addresses Metla, Joensuu Reserch Unit, Box 68, FI-80101 Joensuu, Finland
E-mail henrik.herajarvi(at)metla.fi
Received 2 June 2008 Revised 4 November 2008 Accepted 7 November 2008
Available at http://www.metla.fi/silvafennica/full/sf43/sf433433.pdf

1 Introduction

Wood properties can be modified by tree breeding, resulting in improvements of characteristics such as annual ring width, branchiness, and wood density (e.g., Zobel and van Bujtenen 1989). Modifying the properties of the currently available wood, however, requires technical means that are related to the processing stages from round timber to wood products. Technical modifications aim at improving, e.g., weather resistance, decay resistance, dimensional stability in changing humidity conditions, colour, paintability or mechanical performance of wood (e.g., Hill 2006). In other words, the range of wood's usability is broadened by improving its properties by technical means. Often, the modifications are related to wood drying. There are a range of wood modification methods available: chemical, thermal, impregnation, polymerisation and enzymatic treatments (Hill 2006). Some of the commercialised processes, such as the Thermowood® process, have been based on the findings of pioneering wood scientist over the past decades. However, some of the newer modification methods apply the technologies adopted from non-wood systems. One already commercialised example of is the Belmadur® treatment of wood with 1,3-dimethylol-4,5-dihydroxyethylenurea (DMDHEU). Here, the treatment, per se, has been adopted from the fabric and textile industries producing wrinkle-free fabrics (Jones 2007).

Generally, some tree species are more in keeping with certain modification technologies than the others. A good example is pressure impregnation that can be applied only for species with proper anatomical structure resulting in sufficient transfer of fluids. Also high wood density renders many modification methods. Hence, ideal raw material has intermediate or relatively low density, high porosity, and uniform structure both considering the micro (within ring) and macro (within stem) structure of wood. Aspen species fulfil these anatomical requirements (e.g. Perng 1985, Bjurhager 2008).

Aspen (*Populus* sp.) wood is light-coloured, almost odourless, tasteless, and uniform of its visual texture. In North Europe, its principal end uses are pulping and energy production. Aspen fibres provide high quality magazine papers with good opacity and printability. However, due to its lightness, uniform appearance and low heat conductivity aspen is also valued material for interior uses, such as panelling, cabinets and sauna benches (e.g., Verkasalo 1999, Heräjärvi et al. 2006). In North America, local poplar species have been successfully used as a raw material of OSB (oriented strand board) and LVL (laminated veneer lumber) for decades already (Hoover et al. 1984, Bao et al. 2001, Lee et al. 2001, Wang and Dai 2005). In addition, poplars are occasionally used as construction lumber (e.g., Bailey 1973, Robichaud et al. 1974, Beauregard et al. 1992, Kretschmann et al. 1999, Serrano and Cassens 2001), surface veneers and plywood (Söyrilä 1992, Vadla 1999), as well as engineered wood products such as parallel strand lumber PSL (Liu and Lee 2003).

The main challenges related to aspen in wood product manufacturing processes in Finland are: 1) raw material availability, 2) quality of logs and further products (colour defects, wetwood, large branches, internal stresses, 3) drying of sawn wood (twisting, non-uniform final moisture content, end-checks, collapse of cellular structure) (e.g., Kemp 1959, Mackay 1975ab, Maeglin et al. 1985, De Boever et al. 2005, Heräjärvi et al. 2006). Tangential swelling can be even 10% in sapwood, which causes severe twisting problems especially in pieces that contain both heartwood and sapwood.

Cross-breeding experiments made between European aspen (Populus tremula L.) and North American trembling aspen (P. tremuloides Michx.) in the 1950's resulted in a hybrid (P. *tremula* \times *tremuloides*) that grows exceptionally fast in boreal conditions. The yield studies have indicated almost 300 m³/ha yields during a 25-year rotation (e.g., Hynynen et al. 2004). As a result of the active aspen planting campaign in the late 1990's and early 2000's, there are now approximately 1000 hectares of hybrid aspen plantations in Finland (Holm 2004). Their primary use is intended to be pulp and paper, but also a considerable volume of saw or veneer logs appears to be available from those stands in twenty-thirty years (see: Heräjärvi et al. 2006). Only fragmented information has been available on the differences of European and hybrid aspen

wood from the viewpoint of woodworking and processing.

The objective of this paper is to compare some relevant physical properties of European and hybrid aspen clearwood specimens after three different drying treatments (conventional warm air drying, press drying and heat treatment) and conditioning in a normal climate.

2 Materials and Methods

The material originated from five mature *P. tremula* and seven *P. tremula* × *tremuloides* stands in southern Finland. The stands were selected based on the following criteria: large enough area (ca. 0.5 ha minimum), proper age (max. 40 years for *P. tremula* × *tremuloides*, 60 years for *P. tremula*), and sufficient technical quality of trees to provide saw logs. The *P. tremula* stands were of natural origin, whereas the *P. tremula* × *tremuloides* stands were planted. A total of 75 trees were felled from the stands for further analyses. The sample trees were randomly selected from all aspen trees that fulfilled the requirements for saw logs in that particular stand.

Each felled stem was cross-cut into 2-metrelong logs, which were transported to a saw mill and sawn into 35-mm-thick boards. A sawn timber sample of approximately 1 m³ of both aspen species was chosen for three drying treatments resulting, thus, six strata to compare. Detailed description of the initial stand measurements, selection of sample trees, sample tree measurements and processing of the specimens is given in Heräjärvi et al. (2006).

Conventional warm-air drying is the most commonly utilised method for drying aspen lumber. The warm-air drying schedule used in this study (Table 1) is commonly used schedule for aspen wood drying in Finland.

Press drying is a developing technology, where physical compression is used to reduce the drying induced deformations (twisting and warping), and if wanted, to increase the density of the dried wood. In case of this study, the materials were press dried using the kiln by Arboreo Ltd. In this system, green lumber is set between porous aluminium plates that are heated up to maximum

Table 1. Conventional warm air drying schedule used for aspen sawn timber.

Time, h	Dry temperature, °C	Wet bulb temperature, °C
0	50	43
24	60	56
48	60	54
96	60	50
144	60	40
168	45	35

temperature of 130 °C. During the drying process, the plates are hydraulically pressed with a force of 0.15 MPa (heating phase) to 0.3 MPa (drying phase) (equal to 1.5-3 kg/cm²) in order to prevent distortion and slightly increase the density of wood. As a result of heating the plates, moisture moves towards the surface of lumber, and finally evaporates through the pores in the plates. The total drying time in this case was 36 hours. Heating increases wood's viscosity, thus enabling larger elastic and plastic deformations in the cells.

Heat treatment according to the Finnish Thermowood[®] process (see: Thermowood[®] handbook 2003) is nowadays an industrial modification method providing improved visual and technical quality for wood. The wood material is heated at, at least 180 °C and protected from burning by using water vapour as a shield gas. The heat treatment schedule used in this material is presented in Table 2.

The following specimens were prepared from the dried wood:

- Moisture swelling and drying shrinkage: 20×20×30 mm (according to Kučera 1992): 488 specimens.
- Water absorption: 32×100×100 mm, 12 specimens per species and drying treatment: 72 specimens.
- Modulus of elasticity (MOE) and modulus of rupture (MOR) in radial three-point static bending (Kučera 1992): 485 specimens.
- Compression strength in longitudinal and radial directions (Kučera 1992): 20×20×60 mm: 972 specimens.
- Brinell hardness: 100×100×25 mm (EN 1534 (2000), slightly altered): 494 specimens.
- Tensile strength in longitudinal direction (Kučera 1992): 133 specimens (Fig. 1).

Stage	Procedure								
Pre-heating	Temperature rai	sed to 95°C using ste	am at 150°C; heating ra	te 35°C/h					
Drying	Time, h	Dry temperature, °C	Wet temperature, °C						
(steam feed	0	90	85						
ca. 3 kg/m ³ /h)	15	130	98						
Heat treatment	Time, h	Dry temperature, °C							
	15	130							
	17	160							
	19	180							
	21	180							
Cooling	Final temperatur	Final temperature 90°C, cooling rate 15°C/h							
Conditioning	Conditioning tir	ne 15 h, dry temperat	ture 90°C, ambient hum	idity 85%					
Final moisture cont	ent of wood 7%, tota	l process time 44 h							

Table 2. Heat treatment schedule used for aspen sawn timber.

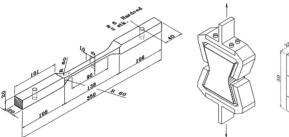


Fig. 1. Tensile strength test specimen in the parallel to the grain direction (left). Tensile strength test specimen in the radial direction (right). Original drawings: Kučera (1992).

- Tensile strength in radial direction (Kučera 1992, slightly altered): 167 specimens (Fig. 1).
- Shear strength in radial and tangential directions (Kučera 1992): 143 and 147 specimens, respectively (Fig. 2).

The specimens were prepared so that a representative series was obtained from a single tree, taking into account the within-stem location both in vertical and horizontal directions. The heights, from which the specimens originated, were 1-2m, 3-4 m, 7-8 m, and 15-16 m. However, a representative horizontal series of specimens could not be prepared for the tensile strength and shear strength tests. Therefore, only species and treatment wise results are shown.

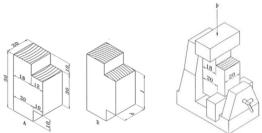


Fig. 2. Specimen shapes and dimensions in the radial (left) and tangential (middle) shear strength tests and the apparatus to measure the shear strength (right). Original drawings: Kučera (1992).

Shrinkage and swelling characteristics were measured in laboratory by determining the dimensions (digital calliper, 0.01 mm accuracy), weights (digital scale, 0.01 g accuracy) and volumes (either gravimetricly (wet specimens) or based on dimensions (specimens with moisture content (MC) below the fibre saturation point (FSP)) of the specimens at different moisture contents. The measurements were done in four different stages:

- Stage 1: specimens conditioned in normal climate (T: 20±2°C, RH: 65±3%).
- Stage 2: specimens moisturised above the FSP.
- Stage 3: specimens dried down to zero per cent MC.
- Stage 4: specimens moisturised for the second time above the FSP.

The water absorption experiments were not based on any standards. The specimens were simply oven dried down to zero moisture content, weighed and sunk into water. Then they were weighed again after 1, 2, 3, 4, 7, 11, 18 and 30 days of sinking.

Prior to the tests of the mechanical properties, all specimens were conditioned in normal climate (temperature T: 20 ± 2 °C, relative humidity RH: $65\pm 3\%$) as long as their mass did not change anymore. Mechanical properties were measured using a Matertest FMT-MEC 100 material testing device. In radial compression tests, the compressive stress increases, in theory, infinitely, as the cellular structure of wood flattens. Hence, modulus of rupture cannot be determined. Stress at proportional limit was used instead.

Standard EN 1534 (2000) reports the method for determining the Brinell hardness of wood. There, the diameter of an indentation caused by a steel ball pressed on the surface of the specimen using a constant force of 1.0 kN is measured in two directions perpendicular to each other. Brinell hardness is then calculated based on the area of the indentation. However, especially in case of hard surfaces (e.g., press dried wood), the diameter of the indentation is difficult to measure objectively in parallel to the grain direction, since the specimen's surface also deforms aside the steel ball. Therefore, in this study, the depth of the indentation was used as a variable based on which the area of the indentation was calculated. The depth could be measured exactly and objectively by the testing machine, and by this means the differences in the Brinell hardness could be detected more detailed. This method does not take into account either the anisotropy of wood or the elastic reverse of the indentation after load removal.

The differences in the mean values of study variables between the strata were compared by using t-test for variables that were normally distributed, and Mann-Whitney U-test for variables that were not normally distributed.

3 Results

3.1 Shrinkage and Swelling

Table 3 and Fig. 3 show the shrinkage and swelling behaviour of European and hybrid aspen wood in longitudinal (L), tangential (T) and radial (R) directions. Tangential swelling of conventionally dried hybrid aspen was significantly larger than that of European aspen (t-test: p=0.027). After conditioning, heat treated and press dried specimens had approximately 2.5 unit % lower equilibrium moisture content (EMC) than the conventionally dried ones. Swellings in T, R and L directions did not differ between the specimens

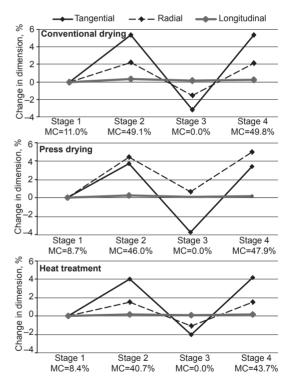


Fig. 3. Moisture swelling and drying shrinkage of specimens dried by different methods. Stage 1: specimens conditioned in normal climate (T: 20±2 °C, RH: 65±3%). Stage 2: specimens moisturised above the FSP. Stage 3: specimens dried down to zero per cent MC. Stage 4: specimens moisturised for the second time above the FSP.

Swelling, %				Distance	e from the	pith, mm			
<u>e</u> .		0-35			39–74	-		78-113	
	E	Н	All	E	Н	All	E	Н	All
Conventionally dried sp	ecimens								
Tangential	4.5	5.0	4.7	5.3	5.6	5.5	5.6	6.0	5.8
Radial	2.4	2.3	2.3	2.0	2.3	2.1	2.0	2.2	2.1
Longitudinal	0.3	0.3	0.3	0.3	0.3	0.3	0.3	0.3	0.3
Volumetric	12.9	13.0	12.9	13.1	13.1	13.1	13.2	13.1	13.1
Press dried specimens									
Tangential	3.6	3.2	3.4	3.7	3.7	3.7	3.9	4.1	4.0
Radial	4.0	4.6	4.3	4.5	4.1	4.3	5.4	4.0	4.7
Longitudinal	0.3	0.3	0.3	0.2	0.2	0.2	0.1	0.3	0.2
Volumetric	12.9	12.9	12.9	13.0	12.9	13.0	13.2	13.0	13.1
Heat treated specimens									
Tangential	2.5	2.9	2.7	4.3	4.0	4.2	4.9	4.6	4.7
Radial	1.4	1.4	1.4	1.5	1.5	1.5	1.6	1.6	1.6
Longitudinal	0.2	0.1	0.1	0.2	0.2	0.2	0.2	0.2	0.2
Volumetric	12.3	12.4	12.4	12.6	12.5	12.5	12.7	12.7	12.7

Table 3. Swelling of specimens from 7-12% MC to the fibre saturation point FSP as a function of distance from the pith. E = European aspen, H = hybrid aspen.

prepared from the base and from the top of trees (t-tests: p=0.074-0.822). On the other hand, tangential swelling was the higher the closer to the stem surface the specimen originated. Although the differences in dimensional changes between the drying treatments were small, they were significant in T and R directions. Tangential swelling from stage 1 to stage 2 was the biggest in conventionally dried specimens (5.4%), the difference being significant both compared to press dried (3.7%) and heat treated specimens (4.0%). Conventionally dried specimens also shrank more than the others from stage 2 to stage 3, as much as 8.6% on average. Press dried specimens swelled most (4.4%) from stage 1 to stage 2. The structure of press dried specimens reversed from the compressed state as a result moisturising, which could be seen from the radial thickness swelling. Also Pearson correlation coefficient showed negative (-0.390) and significant (p<0.001) dependence between T and R swellings for press dried specimens. Thus, press drying not only reduced the thickness of sawn timber but also increased its width, both of which appeared to spring back after moisturising. According to the Mann-Whitney U-test, heat treated specimens swelled less than the other specimens from measurement stage 1 to stage 2 in L direction (p < 0.001).

3.2 Water Absorption

Hybrid aspen absorbed water slightly faster than European aspen, the difference being proportional to the average difference between the densities of the two aspen species. Heat treated specimens absorbed water most slowly, and absorption velocity of press dried specimens was closer to heat treated than conventionally dried specimens. Fig. 4 shows the water absorption for the $100 \times 100 \times 32$ mm specimens in 30 days.

3.3 Bending

Table 4 shows the average MOE, MOR, airdry densities and numbers of annual rings as a function of specimen's distance from the tree pith. The average MOR of press dried specimens (79.9 MPa) was higher than that of conventionally dried and heat treated specimens (Mann-Whitney U-tests: p < 0.001). MOR of heat treated specimens was lower but MOE significantly (Mann-Whitney U-test: p=0.011) higher than in case of the conventionally dried specimens. MOE of press dried and heat treated specimens did not differ. Press dried specimens had also more narrow annual rings than the other specimens, the dif-

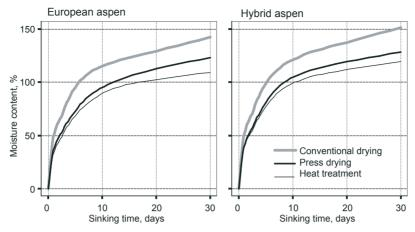


Fig. 4. Water absorption of the $100 \times 100 \times 32$ mm aspen wood specimens as a function of time. The curves are drawn based on the raw measurement data.

ference being significant (Mann-Whitney U-tests: p=0.016-0.019). Specimens vertical position in stem did not have any influence on its MOE or MOR (t-tests: p=0.277-0.926). On the other hand, MOR increased 19% for conventionally dried, 28% for press dried, and as much as 85% for heat treated specimens from the pith towards the tree surface. Similarly, MOE increased 25%, 23% and 20% for conventionally dried, press dried and heat treated specimens, respectively. Both MOE and MOR of European aspen were higher than those of hybrid aspen.

3.4 Compression

Table 4 shows the compression strengths, airdry densities and numbers of annual rings in 20×20 mm cross cuts of the specimens. Compression times in radial and longitudinal tests were 15.5-20.6 and 49.1-91.8 seconds, respectively. Radial compression strength was the highest in heat treated specimens (Mann-Whitney U-test: p < 0.001). On the other hand, the limit of proportionality was reached within the shortest time in case of heat treated wood. Press dried specimens lasted the highest longitudinal compression stress prior to the failure, 43.9 MPa, on average. The time required to crush the specimen was the shortest in press dried specimens. Longitudinal compression strength was the lowest in conventionally dried specimens (t-tests: p<0.001). However, the density of conventionally dried European aspen specimens was clearly lower than that of other specimens. Heat treated specimens had the highest radial compression strength. Specimen's radial compression strength increased 20-30% from the pith to 75-mm-distance from the pith. The increment was the highest for heat treated specimens and the lowest for conventionally dried ones. Similarly, longitudinal compression strength increased only 12-13% from the tree pith towards the surface. The respective increments in density and number of annual rings per cm were 8-11% and 33-75%. Differences in the radial compression strengths between the two aspen species were insignificant irrespective of the drying treatment (t-tests: p=0.144-0.336). Longitudinal compression strength, on the other hand, was higher in European aspen (t-tests: p < 0.028) that also had more annual rings than the hybrid aspen (t-test: p<0.001).

3.5 Brinell Hardness

Brinell hardnesses of the specimens are presented in Table 4 as a function of the measurement point (35, 74 and 113-mm distance from the tree pith). Average hardness of press dried specimens was 16.81 MPa which is approximately 2.5 MPa more than the hardness of the other specimens, the

Table 4. MOR, MOE, radial (R) and longitudinal (L) compression strengths, Brinell hardness as well as the air-dry densities and numbers of annual rings in 20×20 mm cross cut surface of the bending and compression test specimens as a function of distance from the tree pith. E = European aspen, H = hybrid aspen.

$\begin{array}{c c c c c c c c c c c c c c c c c c c $						Di	stance fro	om the pith, r	nm				
BendingMOR, MPa60.362.962.271.267.168.975.372.974.071.568.069.4MOE, GPa9.8610.810.612.312.212.213.912.713.212.612.012.3Density, kg/m³388413406415416416436441439420422422Annual rings4.83.23.64.93.64.26.84.55.55.63.84.5CompressionR, MPa3.94.24.14.94.64.75.24.95.04.84.64.7L, MPa33.132.432.636.235.435.738.335.836.936.634.935.6Density, kg/m³390414405410417414439437438417422420Annual rings4.32.83.35.03.64.27.34.75.95.73.73.5Brinell hardness (EMC of the specimens: 12.2%)Hardness, MPa13.111.712.215.314.915.116.416.716.515.014.214.5Density, kg/m³407417414430433432449439444429429429429PRESS DRIED SPECIMENSBendingMOR, MPa71.165.668.284.4		Е		All	Е		All	Е			Е		All
BendingMOR, MPa 60.3 62.9 62.2 71.2 67.1 68.9 75.3 72.9 74.0 71.5 68.0 69.4 MOE, GPa 9.86 10.8 10.6 12.3 12.2 12.2 13.9 12.7 13.2 12.6 12.0 12.3 Density, kg/m³ 388 413 406 415 416 416 436 441 439 420 422 422 Annual rings 4.8 3.2 3.6 4.9 3.6 4.2 6.8 4.5 5.5 5.6 3.8 4.5 CompressionR, MPa 3.9 4.2 4.1 4.9 4.6 4.7 5.2 4.9 5.0 4.8 4.6 4.7 L, MPa 33.1 32.4 32.6 36.2 35.4 35.7 38.3 35.8 36.9 36.6 34.9 35.6 Density, kg/m³ 390 414 405 410 417 414 439 437 438 417 422 420 Annual rings 4.3 2.8 3.3 5.0 3.6 4.2 7.3 4.7 5.9 5.7 3.7 3.7 4.5 Brinell hardness (EMC of the specimens: $12.2\%)$ Hardness, MPa 13.1 11.7 12.2 15.3 14.9 15.1 16.4 16.7 16.5 15.0 14.2 14.5 Density, kg/m³ 407 417 414 430													
$\begin{array}{cccccccccccccccccccccccccccccccccccc$		LIDK	IED SP	ECIMI	2102								
$\begin{array}{c ccccccccccccccccccccccccccccccccccc$	8	60.3	62.9	62.2	71.2	67.1	68.9	75 3	72.9	74.0	71.5	68.0	694
$\begin{array}{c ccccccccccccccccccccccccccccccccccc$,												
Annual rings4.83.23.64.93.64.26.84.55.55.63.84.5CompressionR, MPa 3.9 4.24.14.94.64.75.24.95.04.84.64.7L, MPa 33.1 32.4 32.6 36.2 35.4 35.7 38.3 35.8 36.9 36.6 34.9 35.6 Density, kg/m³ 390 414 405 410 417 414 439 437 438 417 422 420 Annual rings 4.3 2.8 3.3 5.0 3.6 4.2 7.3 4.7 5.9 5.7 3.7 4.5 Brinell hardness (EMC of the specimens: 12.2%)Hardness, MPa 13.1 11.7 12.2 15.1 16.4 16.7 16.5 15.0 14.2 14.5 Density, kg/m³ 407 417 414 430 433 432 449 439 444 429 429 429 PRESS DRIED SPECIMENSBendingMOR, MPa 71.1 65.6 68.2 84.4 77.4 80 90.1 85.3 87.2 83 77.7 79.9 MOE, GPa 12.1 11.2 11.6 13.9 12.9 13.2 15.3 13.7 14.3 13.9 12.8 13.3 Density, kg/m³ 423 415 419 426 469 422 441 450 415 429 <td>, ,</td> <td></td>	, ,												
CompressionR, MPa 3.9 4.2 4.1 4.9 4.6 4.7 5.2 4.9 5.0 4.8 4.6 4.7 L, MPa 33.1 32.4 32.6 36.2 35.4 35.7 38.3 35.8 36.9 36.6 34.9 35.6 Density, kg/m³ 390 414 405 410 417 414 439 437 438 417 422 420 Annual rings 4.3 2.8 3.3 5.0 3.6 4.2 7.3 4.7 5.9 5.7 3.7 4.5 Brinell hardness (EMC of the specimens: 12.2%)Hardness, MPa 13.1 11.7 12.2 15.3 14.9 15.1 16.4 16.7 16.5 15.0 14.2 14.5 Density, kg/m³ 407 417 414 430 433 432 449 439 444 429 429 429 PRESS DRIED SPECIMENSBendingMOR, MPa 71.1 65.6 68.2 84.4 77.4 80 90.1 85.3 87.2 83 77.7 79.9 MOE, GPa 12.1 11.2 11.6 13.9 12.9 13.2 15.3 13.7 14.3 13.9 12.8 13.3 Density, kg/m³ 42.3 415 419 452 411 426 469 422 441 450 415 429 Annual rings 5.0 <td></td>													
R, MPa3.94.24.14.94.64.75.24.95.04.84.64.7L, MPa33.132.432.636.235.435.738.335.836.936.634.935.6Density, kg/m³390414405410417414439437438417422420Annual rings4.32.83.35.03.64.27.34.75.95.73.74.5Brinell hardness (EMC of the specimens: 12.2%)Hardness, MPa13.111.712.215.314.915.116.416.716.515.014.214.5Density, kg/m³407417414430433432449439444429429429429PRESS DRIED SPECIMENSBendingMOR, MPa71.165.668.284.477.48090.185.387.28377.779.9MOE, GPa12.111.211.613.912.913.215.313.714.313.912.813.3Density, kg/m³423415419452411426469422441450415429Annual rings5.03.84.45.94.44.95.84.75.15.64.44.9CompressionII4.44.14.25.04.84.85.65.3	U	4.0	5.2	5.0	т.)	5.0	7.2	0.0	т.Ј	5.5	5.0	5.0	т.5
L, MPa 33.1 32.4 32.6 36.2 35.4 35.7 38.3 35.8 36.9 36.6 34.9 35.6 Density, kg/m ³ 390 414 405 410 417 414 439 437 438 417 422 420 Annual rings 4.3 2.8 3.3 5.0 3.6 4.2 7.3 4.7 5.9 5.7 3.7 4.5 Brinell hardness (EMC of the specimens: 12.2%) Hardness, MPa 13.1 11.7 12.2 15.3 14.9 15.1 16.4 16.7 16.5 15.0 14.2 14.5 Density, kg/m ³ 407 417 414 430 433 432 449 439 444 429 429 429 429 PRESS DRIED SPECIMENS Bending MOR, MPa 71.1 65.6 68.2 84.4 77.4 80 90.1 85.3 87.2 83 77.7 79.9 MOE, GPa 12.1 11.2 11.6 13.9 12.9 13.2 15.3 13.7 14.3 13.9 12.8 13.3 Density, kg/m ³ 423 415 419 452 411 426 469 422 441 450 415 429 Annual rings 5.0 3.8 4.4 5.9 4.4 4.9 5.8 4.7 5.1 5.6 4.4 4.9 Compression R, MPa 42.9 39 40.7 45.4 43.4 44.2 47.2 44.3 45.5 45.4 42.8 43.9 Density, kg/m ³ 419 400 408 444 420 429 429 464 448 455 445 424 432 Annual rings 5.0 3.4 4.1 6.2 4.6 5.2 6.0 5.1 5.5 5.8 4.5 5.0 Brinell hardness (EMC of the specimens: 8.7%)	1	39	42	41	49	46	47	52	49	5.0	48	46	47
$\begin{array}{cccccccccccccccccccccccccccccccccccc$,												
Annual rings 4.3 2.8 3.3 5.0 3.6 4.2 7.3 4.7 5.9 5.7 3.7 4.5 Brinell hardness (EMC of the specimens: 12.2%) Hardness, MPa 13.1 11.7 12.2 15.3 14.9 15.1 16.4 16.7 16.5 15.0 14.2 14.5 Density, kg/m ³ 407 417 414 430 433 432 449 439 444 429 428 433 432 444 429 429 424	· -												
Brinell hardness (EMC of the specimens: 12.2%)Hardness, MPa13.111.712.215.314.915.116.416.716.515.014.214.5Density, kg/m ³ 407417414430433432449439444429429429PRESS DRIED SPECIMENSBendingMOR, MPa71.165.668.284.477.48090.185.387.28377.779.9MOE, GPa12.111.211.613.912.913.215.313.714.313.912.813.3Density, kg/m ³ 423415419452411426469422441450415429Annual rings5.03.84.45.94.44.95.84.75.15.64.44.9CompressionR, MPa4.44.14.25.04.84.85.65.35.45.04.84.9L, MPa42.93940.745.443.444.247.244.345.545.442.843.9Density, kg/m ³ 419400408444420429464448455445424432Annual rings5.03.44.16.24.65.26.05.15.55.84.55.0Brinell hardness (EMC of the specimens: 8.7%)													
Hardness, MPa13.111.712.215.314.915.116.416.716.515.014.214.5Density, kg/m³407417414430433432449439444429429429429PRESS DRIED SPECIMENSBendingMOR, MPa71.165.668.284.477.48090.185.387.28377.779.9MOE, GPa12.111.211.613.912.913.215.313.714.313.912.813.3Density, kg/m³423415419452411426469422441450415429Annual rings5.03.84.45.94.44.95.84.75.15.64.44.9CompressionR, MPa4.44.14.25.04.84.85.65.35.45.04.84.9L, MPa42.93940.745.443.444.247.244.345.545.442.843.9Density, kg/m³419400408444420429464448455445424432Annual rings5.03.44.16.24.65.26.05.15.55.84.55.0Brinell hardness (EMC of the specimens: 8.7%)						5.0	1.2	1.5	1.7	5.7	5.7	5.1	1.5
Initial constraintInitial constraintInitial constraintInitial constraintInitial constraintDensity, kg/m³407417414430433432449439444429429429429PRESS DRIED SPECIMENSBendingMOR, MPa71.165.668.284.477.48090.185.387.28377.779.9MOE, GPa12.111.211.613.912.913.215.313.714.313.912.813.3Density, kg/m³423415419452411426469422441450415429Annual rings5.03.84.45.94.44.95.84.75.15.64.44.9CompressionR, MPa4.44.14.25.04.84.85.65.35.45.04.84.9L, MPa42.93940.745.443.444.247.244.345.545.442.843.9Density, kg/m³419400408444420429464448455445424432Annual rings5.03.44.16.24.65.26.05.15.55.84.55.0Brinell hardness (EMC of the specimens: 8.7%)			· · · •			149	15.1	164	167	16.5	15.0	14.2	14 5
PRESS DRIED SPECIMENSBendingMOR, MPa71.165.668.284.477.48090.185.387.28377.779.9MOE, GPa12.111.211.613.912.913.215.313.714.313.912.813.3Density, kg/m³423415419452411426469422441450415429Annual rings5.03.84.45.94.44.95.84.75.15.64.44.9CompressionR, MPa4.44.14.25.04.84.85.65.35.45.04.84.9L, MPa42.93940.745.443.444.247.244.345.545.442.843.9Density, kg/m³419400408444420429464448455445424432Annual rings5.03.44.16.24.65.26.05.15.55.84.55.0Brinell hardness (EMC of the specimens: 8.7%)	· · · · · · · · · · · · · · · · · · ·					,							1
BendingMOR, MPa71.165.668.284.477.48090.185.387.28377.779.9MOE, GPa12.111.211.613.912.913.215.313.714.313.912.813.3Density, kg/m³423415419452411426469422441450415429Annual rings5.03.84.45.94.44.95.84.75.15.64.44.9CompressionR, MPa4.44.14.25.04.84.85.65.35.45.04.84.9L, MPa42.93940.745.443.444.247.244.345.545.442.843.9Density, kg/m³419400408444420429464448455445424432Annual rings5.03.44.16.24.65.26.05.15.55.84.55.0Brinell hardness (EMC of the specimens: 8.7%)					150	155	152		157		127	127	127
$\begin{array}{c ccccccccccccccccccccccccccccccccccc$		ECIME	NS										
$\begin{array}{c ccccccccccccccccccccccccccccccccccc$	8	71.1	(5 ((0, 2)	04.4	77 4	00	00.1	05.2	07.0	02		70.0
$\begin{array}{c ccccccccccccccccccccccccccccccccccc$	·												
Annual rings5.03.84.45.94.44.95.84.75.15.64.44.9CompressionR, MPa4.44.14.25.04.84.85.65.35.45.04.84.9L, MPa42.93940.745.443.444.247.244.345.545.442.843.9Density, kg/m ³ 419400408444420429464448455445424432Annual rings5.03.44.16.24.65.26.05.15.55.84.55.0Brinell hardness (EMC of the specimens: 8.7%)8.7\%)7.67.77.	· -												
Compression R, MPa 4.4 4.1 4.2 5.0 4.8 4.8 5.6 5.3 5.4 5.0 4.8 4.9 L, MPa 42.9 39 40.7 45.4 43.4 44.2 47.2 44.3 45.5 45.4 42.8 43.9 Density, kg/m ³ 419 400 408 444 420 429 464 448 455 445 424 432 Annual rings 5.0 3.4 4.1 6.2 4.6 5.2 6.0 5.1 5.5 5.8 4.5 5.0 Brinell hardness (EMC of the specimens: 8.7%) 5.7% 5.7% 5.7% 5.7% 5.7%													
R, MPa4.44.14.25.04.84.85.65.35.45.04.84.9L, MPa42.93940.745.443.444.247.244.345.545.442.843.9Density, kg/m³419400408444420429464448455445424432Annual rings5.03.44.16.24.65.26.05.15.55.84.55.0Brinell hardness (EMC of the specimens: 8.7%)	U	5.0	3.8	4.4	5.9	4.4	4.9	5.8	4./	5.1	5.6	4.4	4.9
L, MPa 42.9 39 40.7 45.4 43.4 44.2 47.2 44.3 45.5 45.4 42.8 43.9 Density, kg/m ³ 419 400 408 444 420 429 464 448 455 445 424 432 Annual rings 5.0 3.4 4.1 6.2 4.6 5.2 6.0 5.1 5.5 5.8 4.5 5.0 Brinell hardness (EMC of the specimens: 8.7%)		4 4	4 1	4.0	5.0	4.0	4.0	5 (5.0	5 4	5.0	4.0	1.0
Density, kg/m ³ 419 400 408 444 420 429 464 448 455 445 424 432 Annual rings 5.0 3.4 4.1 6.2 4.6 5.2 6.0 5.1 5.5 5.8 4.5 5.0 Brinell hardness (EMC of the specimens: 8.7%) 8.7% 7.8 7.8 7.8 7.8	,												
Annual rings 5.0 3.4 4.1 6.2 4.6 5.2 6.0 5.1 5.5 5.8 4.5 5.0 Brinell hardness (EMC of the specimens: 8.7%)	· · · · · · · · · · · · · · · · · · ·												
Brinell hardness (EMC of the specimens: 8.7%)													
	U					4.0	5.2	0.0	5.1	5.5	5.8	4.5	5.0
Hardness MPa 171 131 140 185 163 171 210 174 180 186 155 168	Hardness, MPa	17.1	13.1	14.9	18.5	16.3	17.1	21.0	17.4	18.9	18.6	15.5	16.8
	, a												
Density, kg/m ³ 462 427 443 467 418 437 472 428 446 466 423 441	Density, kg/iii	402	427	443	407	410	437	472	420	440	400	423	441
HEAT TREATED SPECIMENS		SPECIM	IENS										
Bending													
MOR, MPa 40.5 41.2 40.9 64.1 54.7 58.9 77 74.1 75.6 65.4 58.7 61.8	,												
MOE, GPa 12.6 11.2 11.8 13.8 12.2 12.9 15.2 13.1 14.2 14.2 12.3 13.2	<i>′</i>												
Density, kg/m ³ 414 392 401 438 394 414 454 423 439 441 404 421													
Annual rings 4.4 3.4 3.8 4.8 3.6 4.2 5.5 4.4 5.0 5.0 3.9 4.4	U	4.4	3.4	3.8	4.8	3.6	4.2	5.5	4.4	5.0	5.0	3.9	4.4
Compression													
R, MPa 4.6 4.4 4.5 5.3 5.0 5.1 5.8 5.9 5.9 5.4 5.2 5.3	,												
L, MPa 40.9 38.3 39.5 44.9 38.8 41.4 45.6 44.1 44.9 44.4 40.6 42.4	,												
Density, kg/m ³ 416 383 399 433 394 412 457 427 442 439 404 421													
Annual rings 4.2 3.4 3.8 4.8 3.7 4.2 5.5 4.7 5.1 5.0 4.0 4.5						3.7	4.2	5.5	4.7	5.1	5.0	4.0	4.5
Brinell hardness (EMC of the specimens: 8.9%)			~										
Hardness, MPa 16.0 11.7 13.7 15.6 12.6 14.1 15.9 15.9 15.9 15.8 13.3 14.5	, a												
Density, kg/m ³ 445 412 427 422 410 416 460 426 443 440 415 427	Density, kg/m ³	445	412	427	422	410	416	460	426	443	440	415	427

	European aspen		en	Hybrid aspen				
	CD	PD	HT	CD	PD	HT		
Tensile strength, radial								
Mean, MPa	3.69	3.50	3.06	3.37	3.15	2.07		
Std. error of mean	0.15	0.10	0.09	0.07	0.11	0.10		
Number of specimens	15	25	32	42	29	24		
Tensile strength, longitudinal								
Mean, MPa	102.2	82.0	64.3	92.6	88.6	58.1		
Std. error of mean	2.7	3.2	5.4	3.7	3.7	5.5		
Number of specimens	25	23	21	21	26	17		
hear strength, radial								
Aean, MPa	9.55	8.47	8.39	8.78	8.27	7.87		
td. error of mean	0.20	0.28	0.32	0.31	0.24	0.30		
Number of specimens	24	24	26	22	25	22		
hear strength, tangential								
Aean, MPa	7.05	6.83	6.08	6.53	6.52	5.70		
td. error of mean	0.14	0.21	0.19	0.17	0.13	0.21		
Number of specimens	25	24	27	24	24	23		

Table 5. Tensile and shear strengths of conventionally dried (CD), press dried (PD) and heat treated (HT) clearwood specimens of European and hybrid aspen.

difference being significant (t-tests: p < 0.001). Hardness of conventionally dried and heat treated specimens did not differ (t-test: p=0.965). Hardness was not influenced by the vertical withinstem position of the specimen (t-test: p=0.417), but horizontally it increased from the pith towards the surface approximately 35% in conventionally dried specimens, 27% in press dried specimens and 16% in heat treated specimens. Conventionally dried European aspen specimens did not differ from hybrid aspen specimens (t-test: p=0.223). However, in case of press dried and heat treated specimens, the between-species difference was significant (t-tests: p=0.005 and 0.001).

3.6 Tension

The average longitudinal and radial tensile strengths are presented in Table 5. In this chapter, all the significance levels are based on Mann-Whitney U-tests.

In case of European aspen specimens in longitudinal tensile test, the differences between the treatments were significant (p < 0.017). In hybrid aspen specimens, the average longitudinal tensile strengths between conventionally and press dried specimens did not differ (p=0.748), but heat treated specimens showed significantly (p<0.001) lower values. Considering the different treatments, aspen species was a significant factor in case of conventionally dried specimens (p=0.032), whereas for the other treatments, no differences could be detected (p=0.105-0.561).

Radial tensile strengths of European aspen did not differ between conventionally and press dried specimens (p=0.192). Again, heat treated specimens were significantly weaker than the press (p=0.006) and conventionally dried ones (p=0.002). The results were similar for hybrid aspen specimens, i.e., there were no differences between conventionally and press dried specimens (p=0.147), and heat treated specimens had significantly lower radial tensile strength than conventionally (p<0.001) and press dried (p<0.001) ones. There were significant between-species differences in case of all treatments (p<0.041).

3.7 Shear

Table 5 shows the differences in the radial and tangential shear strengths between the species and treatments. Here, all significance levels presented

are based on Mann-Whitney U-tests.

In radial shear strength test, conventionally dried European aspen specimens were significantly stronger than press dried (p=0.005) and heat treated (p=0.002) specimens. Press dried and heat treated specimens, on the other hand, did not differ from each other (p=0.698). The average radial shear strength of conventionally dried hybrid aspen specimens was significantly higher than that of heat treated specimens (p=0.024), but did not differ from the mean value of press dried specimens (p=0.153). Also the difference between press dried and heat treated specimens was insignificant (p=0.153). The results differed significantly between the aspen species in case of conventionally dried specimens (p=0.010), whereas press dried (p=0.562) and heat treated (p=0.214) specimens had similar radial shear strengths irrespective of the species.

Finally, tangential shear strength of conventionally dried European aspen specimens did not differ from the press dried (p=0.368) specimens but was significantly higher than that of heat treated specimens (p=0.001). Also press dried specimens were stronger than the heat treated ones (p=0.024). In case of hybrid aspen, tangential shear strengths between conventionally and press dried specimens did not differ (p=0.821). Heat treated specimens, on the other hand, were significantly weaker than the conventionally (p=0.001) or press dried (p<0.001) specimens. The average tangential shear strength of conventionally dried European aspen specimens was significantly higher than that of hybrid aspen specimens (p=0.012), whereas in case of press dried specimens, the species did differ from each other (p=0.224). Heat treated European aspen had slightly higher average tangential shear strength than hybrid aspen, but the difference was only indicative (p=0.089).

4 Discussion

This paper aimed at comparing some physical and mechanical properties of European and hybrid aspen clearwood specimens after three different drying treatments (conventional warm air drying, press drying and heat treatment). Some of the results presented in this article have also been reported in previous project reports (see: Heräjärvi et al. 2006, Junkkonen and Heräjärvi 2006, Heräjärvi 2007).

Based on measurements of previous materials (see: Heräjärvi et al. 2006), it is known that the equilibrium moisture content (EMC) of the specimens differed according to the drying treatment. Thus, heat treated and press dried specimens should have been conditioned at approximately 20-30 per cent higher RH in order to get them into the same EMC with the conventionally dried ones. The results concerning the mechanical properties of heat treated and press dried specimens are therefore overestimates in comparison to the conventionally dried specimens. However, this study aimed at detecting the differences between the specimens in equal environmental conditions, and neglected the possible differences in the EMC of wood.

One problem related to the manufacture of press dried specimens is that some wood was inevitably lost in order to prepare specimens with wanted dimensions. Thus, the surface with most compressed cellular structure, highest density and best mechanical performance, was planed away.

Since aspen wood is mainly used in decorative or visual end uses, often its density and mechanical performance are of minor importance. However, in some end uses, such as ice hockey sticks, stiffness and lightness are the most important material requirements. Furthermore, in damp conditions such as saunas, or under weather exposure, the low density and high porosity improve aspens usability. Perng et al. (1985) noticed that aspens heartwood contains lots of extractives that hinder the fluid transportation. This effects not only the dimensional stability but obviously also the weather resistance of wood.

The moisture induced dimensional changes between European and hybrid aspen were irrelevant, but heat treated wood showed clearly different results compared to the other treatments. Also the radial swelling of press dried specimens was significantly larger than in case of the other treatments. Concerning the shrinkage and swelling properties of conventionally dried aspen, Kärki (2001) and Peters et al. (2002) reported results that were rather equal to the results of this study.

Brinell hardness was not measured exactly according to EN 1534 (2000) (see: Materials and methdods). Therefore, the results are, technically speaking, not comparable with the values presented in literature. However, the betweenstratum comparability of the hardnesses became more reliable when slightly modified measurement system was used in this study. The low hardness of aspen wood limits its end uses. However, it also has a positive side: soft and porous wood surface is more comfortable for human touch since it feels warm and absorbs moisture rapidly.

Measuring the longitudinal compression strength is rather straightforward procedure, but very sensitive to certain errors. The first problem is related to the possibility of buckling of the specimen during the test. This possibility is pronounced if the cross cut surfaces of the 60-mm-long specimens are not exactly parallel. In this study, some specimens were disqualified from the data due to buckling. Another problem is the friction between the specimen and steel press plates. Friction is caused as the specimens cross cut surface area increases during the test as a function of Poisson ratio of aspen wood. This problem cannot be eliminated. Jalava (1945) reported that at 12% MC, the longitudinal compression strength of European aspen is 42.5 MPa. In this study, press dried and heat treated specimens showed slightly higher values, whereas conventionally dried specimens had lower compression strength. Otherwise, heat treatment generally decreased the mechanical performance of aspen in comparison to the other treatments. For example, in the radial compression strength tests, the limit of proportionality was reached within the shortest time in case of heat treated wood. This indicates that heat treated aspen is stiff until certain compressive stress, after which it collapses. Such behaviour is typical for fragile materials (e.g., Madsen 1992, Smith et al. 2003, Thelandersson 2003).

This study showed that both European and

hybrid aspen wood provide satisfactory physical and mechanical properties for selected interior and exterior wood products. Properties can be further improved by varying modifications that change not only the water uptake and swelling and shrinkage behaviour, but also the mechanical properties. Some wood properties of aspen species change markedly as a function of the distance from the pith. Considering aspen wood's density, the same was noticed by (Heräjärvi and Junkkonen 2006). This might be problematic considering the current markets that increasingly require homogeneity from wood products.

References

- Bailey, G.R. 1973. Lumber grade recovery from straight aspen logs. Forest Products Journal 23(4): 47–54.
- Bao, F., Fu, F., Choong, E.T. & Hse, C. 2001. Contribution factor of wood properties of three poplar clones to strength of laminated veneer lumber. Wood and Fiber Science 33(3): 345–352.
- Beauregard, R., Beaudoin, M., Fortin, Y. & Samson, M. 1992. Evaluating warp from three sawing processes including saw-dry-rip to produce aspen structural lumber. Forest Products Journal 42: 61–64.
- Bjurhager, I. 2008. Mechanical behaviour of hardwoods – effects from cellular and cell wall structures. Licentiate thesis in polymer technology. Royal Institute of Technology (KTH), Department of Fibre and Polymer Technology. Stockholm, Sweden. 37 p. + app.
- De Boever, L., Vansteenkiste, D. & Van Acker, J. 2005. Using poplar in light constructions: The problem of non-uniform moisture distributions after drying. In: Teischinger, A. & Van Acker, J. (eds.). Proceedings of the COST Action E44 Conference: Broad Spectrum Utilisation of Wood. June 14th–15th 2005, BOKU, Vienna, Austria. p. 111–120.
- EN 1534. 2000. Wood and parquet flooring Determining of resistance to indentation (Brinell) – Test method. 10 p.
- Heräjärvi, H. 2007. Shear and tensile strength of conventionally dried, press dried and heat treated aspen. In: Hill, C.A.S., Jones, D., Militz, H. & Ormondroyd, G.A. (eds.). Proceedings of the 3rd European Conference on Wood Modification. October 15–16, 2007, Cardiff, UK. p. 173–176.

- & Junkkonen, R. 2006. Wood density and growth rate of European and hybrid aspen in southern Finland. Baltic Forestry 12(1): 2–8.
- , Junkkonen, R., Koivunen, H., Metros, J., Piira, T. & Verkasalo, E. 2006. Metsä- ja hybridihaapa sahatavaran ja jatkojalosteiden raaka-aineena. Working papers of the Finnish Forest Research Institute 31. 102 p. (In Finnish).
- Hill, C.A.S. 2006. Wood modification: chemical, thermal and other processes. John Wiley & Sons, Chichester, UK. 239 p.
- Holm, S. 2004. Haavan viljely Suomessa ja Virossa. Metsätieteen aikakauskirja 1/2004: 117–118. (In Finnish).
- Hoover, W.L., Ringe, J.M., Eckelman, C.A. & Youngquist, J.A. 1984. Design and specification of hardwood laminated veneer lumber for furniture applications. Forest Products Journal 38(1): 31–34.
- Hynynen, J., Ahtikoski, A. & Eskelinen, T. 2004. Viljelyhaavikon tuotos ja kasvatuksen kannattavuus. Metsätieteen aikakauskirja 1/2004: 113–116. (In Finnish).
- Jalava, M. 1945. Strength properties of Finnish pine, spruce, birch and aspen. Communicationes Instituti Forestalis Fenniae 33(3). 66 p. (In Finnish with English summary).
- Jones, D. 2007. The commercialization of wood modification – past, present and future. In: Hill, C.A.S., Jones, D., Militz, H. & Ormondroyd, G.A. (eds.). Proceedings of the 3rd European Conference on Wood Modification. Cardiff, UK, 15–16th October 2007. p. 439–436.
- Junkkonen, R. & Heräjärvi, H. 2006. Physical properties of European and hybrid aspen wood after three different drying treatments. In: Kurjatko, S., Kudela, J. & Lagana, R. (eds.). Proceedings of the 5th International Symposium Wood Structure and Properties '06, September 3–6, 2006, Sliač–Sielnica, Slovakia. Arbora Publishers. p. 257–263.
- Kärki, T. 2001. Variation of wood density and shrinkage in European aspen (Populus tremula). Holz als Roh- und Werkstoff 59: 79–84.
- Kemp, A.E. 1959. Factors associated with the development of collapse in aspen during kiln drying. Forest Products Journal 9(3): 124–130.
- Kretschmann, D.E., Isebrands, J.G., Stanosz, G., Dramm, J.R., Olstad, A., Cole, D. & Samsel, J. 1999. Structural lumber properties of hybrid poplar.

Research Paper FPL-RP-573. U.S. Department of Agriculture, Forest Service, Forest Products Laboratory. Madison, WI, USA. 8 p.

- Kučera, B. 1992. Skandinaviske normer for testing av små feilfrie prøver av heltre. Skogforsk. Norwegian Forest Research Institute, Department of Forestry, Agricultural University of Norway. 104 p. (In Norwegian).
- Lee, J.N., Tang, R.C. & Kaiserlik, J.H. 2001. Nondestructive evaluation of modulus of elasticity of yellow-poplar LVL: Effect of veneer-joint design and relative humidity. Wood and Fiber Science 33(4): 510–521.
- Liu, Y. & Lee, A.W.C. 2003. Selected properties of parallel strand lumber made from southern pine and yellow-poplar. Holzforschung 57(2): 207–212.
- Mackay, J.F.G. 1975a. Properties of northern aspen discolored wood related to drying problem. Wood and Fiber Science 6(4): 319–326.
- 1975b. Delayed shrinkage after surfacing of hightemperature kiln-dried northern aspen dimension lumber. Forest Products Journal 26(2): 33–36.
- Maeglin, R.R., Liu, J.Y. & Boone, R.S. 1985. Hightemperature drying and equalizing: effects on stress relief in yellow-poplar lumber. Wood and Fiber Science 17(2): 240–253.
- Madsen, B. 1992. Structural behaviour of timber. Timber engineering Ltd. Canada. 405 p. + app.
- Perng, W.R., Brebner, K.I. & Schneider, M.H. 1985. Aspen wood anatomy and fluid transport. Wood and Fiber Science 17(2): 281–289.
- Peters, J.J., Bender, D.A., Wolcott, M.P. & Johnson, J.D. 2002. Selected properties of hybrid poplar clear wood and composite panels. Forest Products Journal 52(5): 45–54.
- Robichaud, Y., Petro, P.J. & Kingsley, M.C.S. 1974. Aspen lumber and dimension stock recovery in relation to sawing pattern. Forest Products Journal 24(3): 26–30.
- Serrano, R. & Cassens, D. 2001. Reducing warp and checking in plantation-grown yellow-poplar 4 by 4's by reversing part positions and gluing in the green condition. Forest Products Journal 51(11/12): 37–40.
- Söyrilä, P. 1992. Haapa viilun ja vanerin raaka-aineena. Paperi ja Puu – Paper and Timber 74(8): 621–627. (In Finnish).
- Smith, I., Landis, E. & Gong, M. 2003. Fracture and fatigue of wood. Wiley Publishers. 242 p.
- Thelandersson, S. 2003. Introduction: Wood as con-

struction material. In: Thelandersson, S. & Larsen, H.J. (eds.). Timber engineering. John Wiley & Sons Ltd. p. 15–22.

- Thermowood® handbook. 2003. Finnish Thermowood Association. 66 p.
- Vadla, K. 1999. Finérutbytte og -kvalitet hos stammekvistet og ikke stammekvistet furu, bjørk og osp. Norsk Institutt for Skogforskning. Rapport 13/1999. 21 p. + app. (In Norwegian).
- Verkasalo, E. 1999. Haavan ominaisuudet ja käyttömahdollisuudet mekaanisessa puunjalostuksessa. In: Hynynen, J. & Viherä-Aarnio, A. (eds.). Haapa – monimuotoisuutta metsään ja metsätalouteen. Vantaan tutkimuskeskuksen tutkimuspäivä Tammisaaressa 12.11.1998. Finnish Forest Research Institute, Research Papers 725: 107–122. (In Finnish).
- Wang, B.J. & Dai, C. 2005. Hot-pressing stress graded aspen veneer for laminated veneer lumber (LVL). Holzforschung 59(1): 10–17.
- Zobel, B.J. & van Buijtenen, J.P. 1989. Wood variation – its causes and control. Springer Verlag, Berlin. 363 p.

Total of 38 references